

SECTION 200-80 VINE CUTTING, CULTIVATING & HILLING DISC ASSEMBLIES



www.norwest-mfg.com

3-Point Tools 200-801

		Cutto Pr Fur			GDVN-20N
PART	PART #	DESCRIPTION	PART	PART #	DESCRIPTION
	GDVN-20	1"x 3"x 24" Shank with Spindles (GQ-633S). Double 20" Smooth Coulters. V-Cutter with Narrow Back Spacing. Complete with Hubs (GQ-633H).		GDVN-20N	1"x 3"x 24" Shank with Spindles (GQ-633S). Double 20" Notched Coulters. V-Cutter with Narrow Back Spacing. Complete with Hubs (GQ-633H).
PART	PART #	DESCRIPTION	PART	PART #	DESCRIPTION
3.0	GDVS-20	1″x 3″x 24″ Shank with Spindles (GQ-633S). Double 20″ Smooth <i>Concave.</i> V-Cutter with Standard Back Spacing. Complete with Hubs (GQ-633H).		GDVN-24N	1" x 3" X 36" Shank with Gussets and Spindles (GQ-888S). Double 24" Notched Coulters. V-Cutter with Narrow Back Spacing. Complete with Hubs (GQ-888H).
	Rackspasing	for Row Width			
MEAS. (A)	PART #	BACKSPACING	N	EED DIGO	GER BLADES?
A	GDVN-20	13"			
	GDVN-20N	13"			
	GDVS-20	16"			
	GDVN-24N	16"			- Potato Parts for d Harvesting Needs
*(A) Measurem from blade to b	nent is the spaci blade.	ing measured at the widest point			

THESE UNITS ARE USED IN VINE CUTTING, DIKE REMOVAL, and CAN ALSO BE USED AS COVERING DISCS.

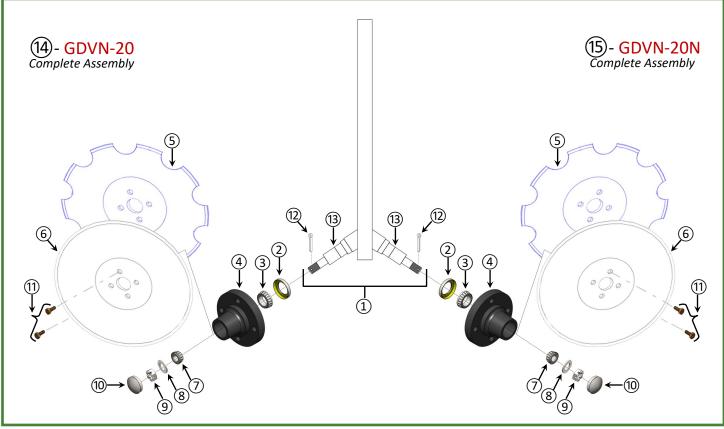
GDVN-20 Parts List

REFERENCE NUMBER	DESCRIPTION	PART NUMBER	REQUIRED PCS.	REFERENCE NUMBER	DESCRIPTION	PART NUMBER	REQUIRED PCS.
1	1" x 3" x 24" Single Shank with (2) GQ-633S Spindles; Less Hubs & Blades	Z-GDVN20	1	8	Flat Washer	913608	2
2	Seal	14975	2	9	Castle Nut	912954	2
3	Inner Bearing	LM67048	2	10	Dust Cap	909911A	2
(4)	Hub Complete*	GQ-633H	2	(1)	Lug Bolt	943549	8
5	N/A			12	Cotter Pin	905936	2
6	Smooth Flat Coulter Blade: 20"	DSR2060-00	2	13	Spindle Complete*	GQ-633S	2
7	Outer Bearing	LM11949	2	(14)	Double 20" Smooth Coulter Vine Cutter with Narrow 13" Back Spacing	GDVN-20	

GDVN-20N Parts List

REFERENCE NUMBER	DESCRIPTION	PART NUMBER	REQUIRED PCS.	REFERENCE NUMBER	DESCRIPTION	PART NUMBER	REQUIRED PCS.
1	1" x 3" x 24" Single Shank with (2) GQ-633S Spindles; Less Hubs & Blades	Z-GDVN20	1	8	Flat Washer	913608	2
2	Seal	14975	2	9	Castle Nut	912954	2
3	Inner Bearing	LM67048	2	10	Dust Cap	909911A	2
4	Hub Complete*	GQ-633H	2	(1)	Lug Bolt	943549	8
5	Notched Flat Coulter Blade: 20"	DNR-2050-00	2	12	Cotter Pin	905936	2
6	6) N/A			13	Spindle Complete*	GQ-633S	2
7	Outer Bearing	LM11949	2	15	Double 20" Notched Coulter Vine Cutter with Narrow 13" Back Spacing	GDVN-20N	
	* See S	ection 200	40 for Hu	b & Spind	le Breakdowns		

Complete part numbers come with leg, spindles, blades, and other associated parts (above). Legs are made from heavy duty plow steel. • Please Order Clamps Separately •



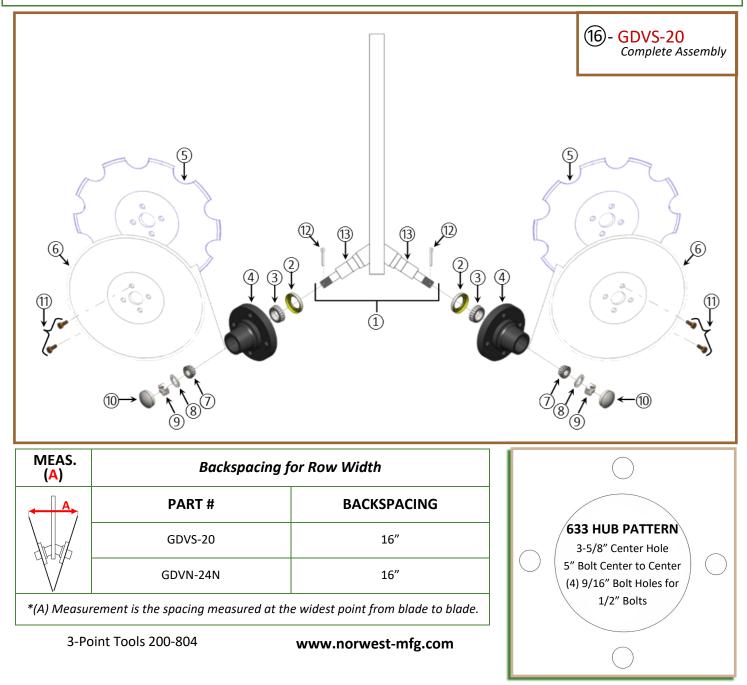
www.norwest-mfg.com

GDVS-20 Parts List

REFERENCE NUMBER	DESCRIPTION	PART NUMBER	REQUIRED PCS.	REFERENCE NUMBER	DESCRIPTION	PART NUMBER	REQUIRED PCS.
1	1" x 3" x 24" Single Shank with (2) GQ-633S Spindles; Less Hubs & Blades	Z-GDVS20	1	8	Flat Washer	913608	2
2	Seal	14975	2	9	Castle Nut	912954	2
3	Inner Bearing	LM67048	2	10	Dust Cap	909911A	2
(4)	Hub Complete*	GQ-633H	2	(1)	Lug Bolt	943549	8
5	N/A			12	Cotter Pin	905936	2
6	Non-Raised Flat Center Concave Disc w/ 633 Hub Pattern; 20"	DSFF2060- 633	2	13	Spindle Complete*	GQ-633S	2
7	Outer Bearing	LM11949	2	16	Double 20" Smooth Concave Vine Cutter with Narrow 13" Back Spacing	GDVS-20	
	* 500 5	ection 20	0-40 for Hu	h & Snind	le Breakdowns		

* See Section 200-40 for Hub & Spindle Breakdowns

Complete part numbers come with leg, spindles, blades, and other associated parts (above). Legs are made from heavy duty plow steel. • Please Order Clamps Separately •

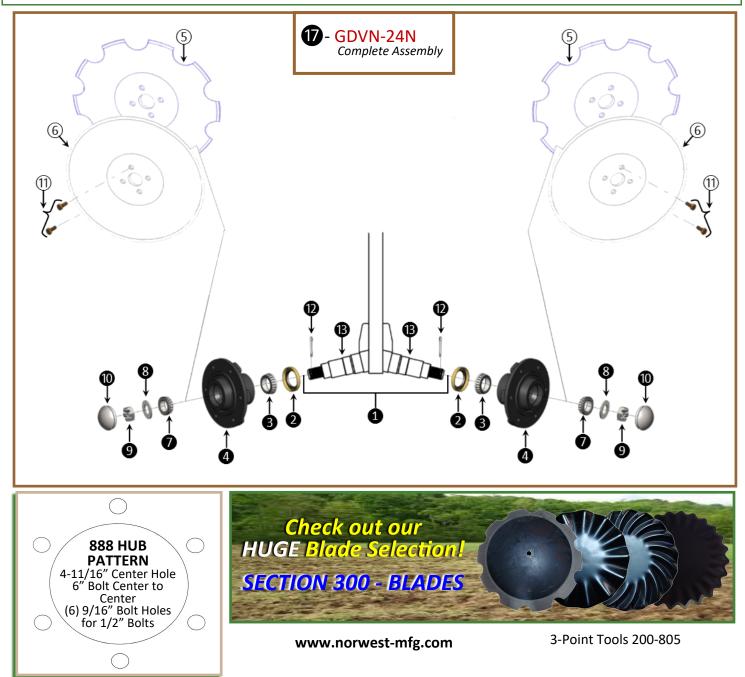


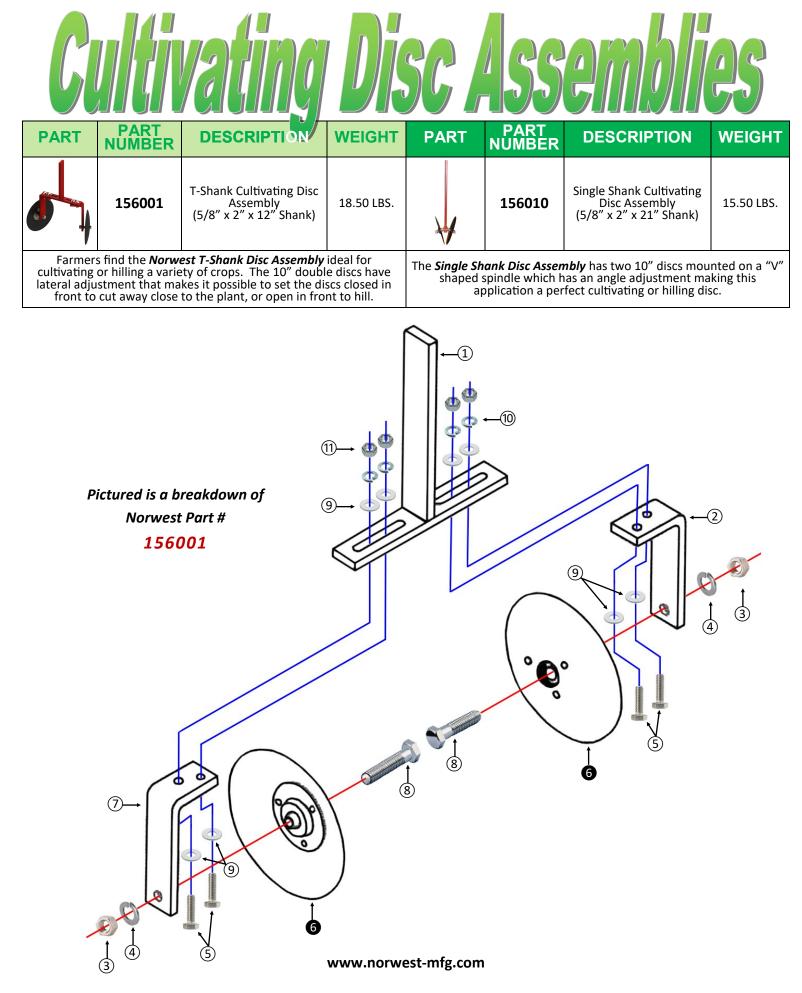
GDVN-24N Parts List

REFERENCE NUMBER	DESCRIPTION	PART NUMBER	REQUIRED PCS.	REFERENCE NUMBER	DESCRIPTION	PART NUMBER	REQUIRED PCS.
0	1" x 3" x 36" Single Shank w/ Gussets & (2) GQ-888S Spindles; Less Hubs & Blades	Z-GDVN24N	1	8	Flat Washer	913683	2
0	Seal	16289	2	9	Castle Nut	912952	2
8	Inner Bearing	JL69349	2	0	Dust Cap	909905	2
4	Hub Complete*	GQ-888H	2	(1)	Lug Bolt	943549	12
5	Notched Flat Coulter Blade: 24"	DNR2480-00	2	0	Cotter Pin	905936	2
6	6 N/A		₿	Spindle Complete*	GQ-888S	2	
Ø	Outer Bearing	LM67048	2	Ð	Double 24" Notched Coulter Vine Cutter with Narrow 13" Back Spacing	GDVN-24N	

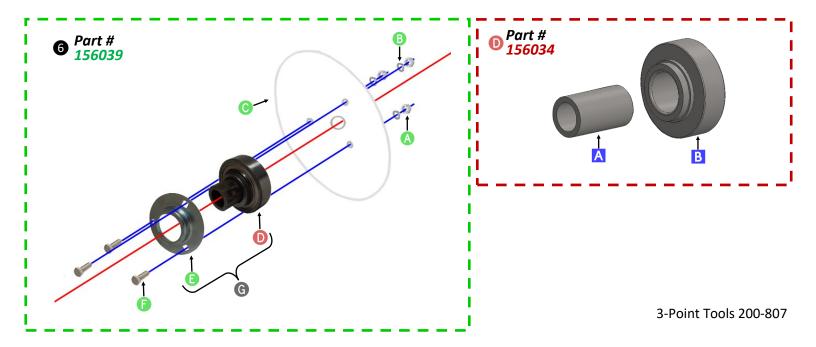
* See Section 200-40 for Hub & Spindle Breakdowns

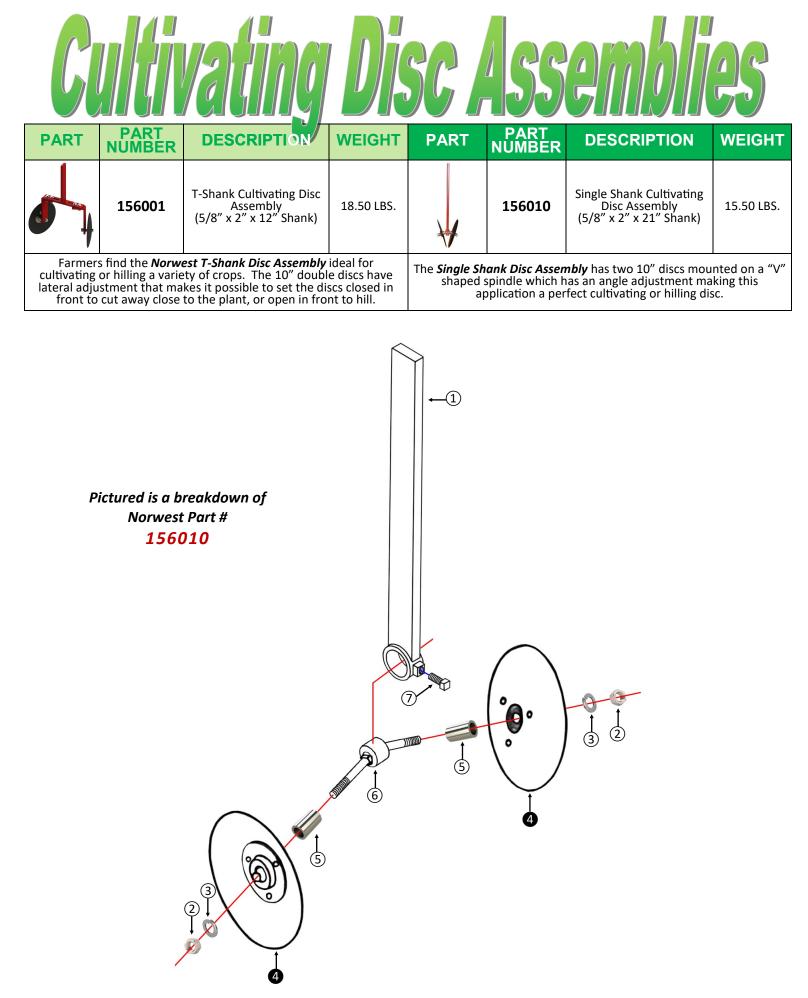
Complete part numbers come with leg, spindles, blades, and other associated parts (above). Legs are made from heavy duty plow steel. • Please Order Clamps Separately •



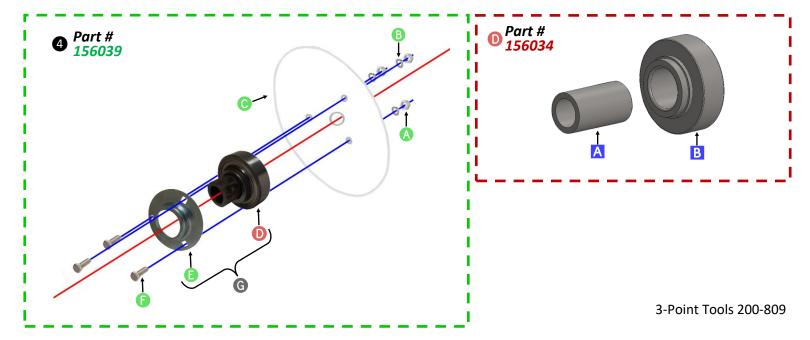


Reference Number			Description	Norwest Part Number	Required Pcs.
1			T-Shank Weld Assembly	Z-156510	1
2			Right T-Shank Bracket	Z-156017	1
3			5/8" Hex Nut	FHN58	2
4			5/8" Lock Washer	FLW58	2
5		7/	16" x 1-3/4" Hex Bolt. Grade 5	FHB76175G5	4
6		10" Disc As Bearing Reta	sembly Complete with Bearing, Sleeve, iner & Fasteners (<i>See Breakdown Below</i>)	156039	2
\bigcirc			<i>Left</i> T-Shank Bracket	Z-156018	1
8			5/8" x 3" Hex Bolt. Grade 5	FHB58300G5	2
9			7/16" Flat Washer	FFW76	8
10			7/16" Lock Washer	FLW76	4
11			7/16" Hex Nut	FHN76	4
			DISC BLADE ASSEMBLY		
	6		10" Disc Assembly Complete w Bearing Retainer & F	vith Bearing, Sleeve, Fasteners	
SUB PARTS for Norwest Part #	Reference		Description	Norwest Part #	Required Pcs.
156039	A		5/16" Hex Nut	FHN56	6
	B		5/16" Lock Washer	FLW56	6
$\left(\right)$	С	Bel	ota 10" x 2.5mm Smooth Blade (Blade Only)	DS1025-ACME	
				DOTOED / KOINE	2
	D		Disc Assembly Bearing with 5/8" Sleeve	156034	2 2
					_
			Disc Assembly Bearing with 5/8" Sleeve	156034	2
6	•	Bearing/Re	Disc Assembly Bearing with 5/8" Sleeve Bearing Retainer	156034 156557	2
6	E f	Bearing/Re	Disc Assembly Bearing with 5/8" Sleeve Bearing Retainer 5/16" x 3/4" Hex Bolt. Grade 5	156034 156557 FHB5675G5	2 2 6
SUB PARTS for Norwest Part # 156034	E f		Disc Assembly Bearing with 5/8" Sleeve Bearing Retainer 5/16" x 3/4" Hex Bolt. Grade 5 tainer Assembly (<i>Bearing, Sleeve, Bearing Retainer Only</i>)	156034 156557 FHB5675G5 156033	2 2 6
SUB PARTS for	C C		Disc Assembly Bearing with 5/8" Sleeve Bearing Retainer 5/16" x 3/4" Hex Bolt. Grade 5 tainer Assembly (<i>Bearing, Sleeve, Bearing Retainer Only</i>) BEARING ASSEMBLY	156034 156557 FHB5675G5 156033	2 2 6
SUB PARTS for	C C		Disc Assembly Bearing with 5/8" Sleeve Bearing Retainer 5/16" x 3/4" Hex Bolt. Grade 5 tainer Assembly (<i>Bearing, Sleeve, Bearing Retainer Only</i>) BEARING ASSEMBLY Bearing Assembly with	156034 156557 FHB5675G5 156033 5/8" Sleeve	2 2 6 2
SUB PARTS for	C C	Reference	Disc Assembly Bearing with 5/8" Sleeve Bearing Retainer 5/16" x 3/4" Hex Bolt. Grade 5 tainer Assembly (<i>Bearing, Sleeve, Bearing Retainer Only</i>) <i>BEARING ASSEMBLY</i> Bearing Assembly with <i>Description</i>	156034 156557 FHB5675G5 156033 5/8" Sleeve Norwest Part #	2 2 6 2 8 8 8 8 8 9 8 9 9 9 9 9 9 9 9 9 9 9 9



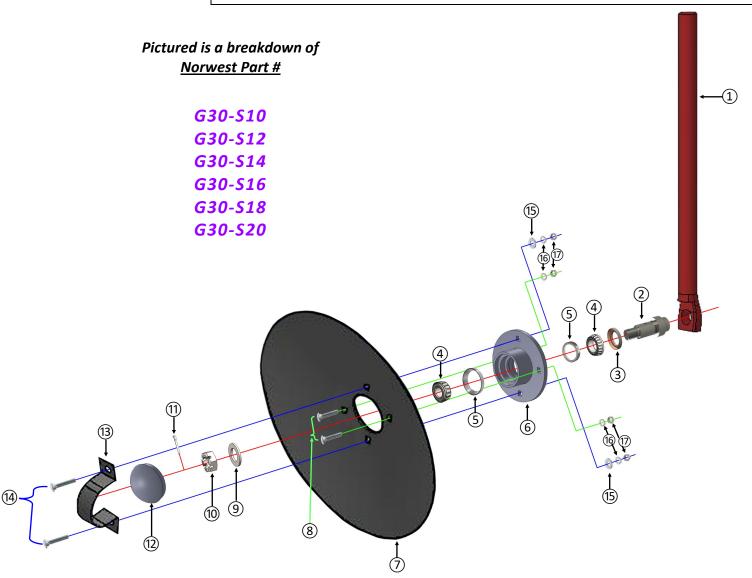


Reference Number			Description	Norwest Part Number	Required Pcs
1			Single Shank Weld Assembly	156020	1
2			5/8" Hex Nut	FHN58	2
3			5/8" Lock Washer	FLW58	2
4		10" Disc As Bearing Reta	sembly Complete with Bearing, Sleeve, iner & Fasteners (See Breakdown Below)	156039	2
5			3/4" Spacer	156048	2
6		Dual	Spindle for Single Shank Assembly	156026	1
\overline{O}			7/16" x 1" Set Screw	FSHSS76100	1
	4		DISC BLADE ASSEMBLY 10" Disc Assembly Complete w Bearing Retainer & F	ith Bearing, Sleeve, Fasteners	
SUB PARTS for	Reference		Description	Required Pcs.	
Norwest Part # 156039	Α		5/16" Hex Nut	FHN56	6
	B		5/16" Lock Washer	FLW56	6
\bigcirc	C	Bel	ota 10" x 2.5mm Smooth Blade (Blade Only)	DS1025-ACME	2
(2)	D		Disc Assembly Bearing with 5/8" Sleeve	156034	2
	•		Bearing Retainer	156557	2
			5/16" x 3/4" Hex Bolt. Grade 5	FHB5675G5	6
	Bearing/Retainer Assembly (Bearing, Sleeve, Bearing Retainer Only)				2
	G	Bearing/Re	tainer Assembly (Bearing, Sleeve, Bearing Retainer Unly)	156033	
4	G	Bearing/Re	BEARING ASSEMBLY	156033	
SUB PARTS for orwest Part # 156034			• • • • • • •		
SUB PARTS for			BEARING ASSEMBLY		Required Pcs.
SUB PARTS for			BEARING ASSEMBLY Bearing Assembly with	5/8" Sleeve	Required Pcs.
SUB PARTS for		Reference	BEARING ASSEMBLY Bearing Assembly with Description	5/8" Sleeve Norwest Part #	-



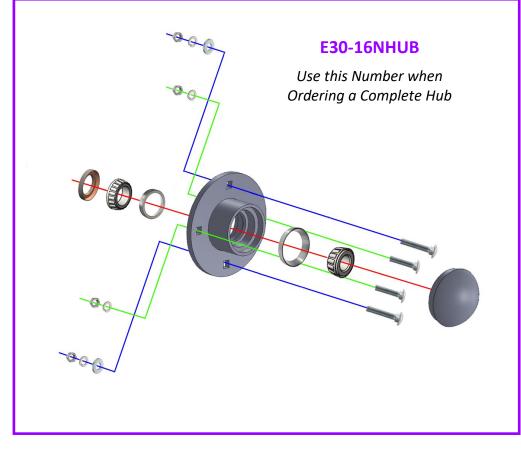
	II SS	NG DIS ENBLI	CES
	PART NUMBER	DESCRIPTION	APPROX. WEIGHT
	G30-S10	Norwest 1-3/8" Round Shank w/ 10" Smooth Disc	
	G30-S12	Norwest 1-3/8" Round Shank w/ 12" Smooth Disc	16.68 LBS.
1	G30-S14	Norwest 1-3/8" Round Shank w/ 14" Smooth Disc	18.25 LBS.
	G30-S16	Norwest 1-3/8" Round Shank w/ 16" Smooth Disc	20.40 LBS.
	G30-S18	Norwest 1-3/8" Round Shank w/ 18" Smooth Disc	26.25 LBS.
	G30-S20	Norwest 1-3/8" Round Shank w/ 20" Smooth Disc	

NOT ALL ITEMS IN STOCK: PLEASE CALL FOR AVAILABILITY



Reference Number	Description	Norwest Part Number	Required Pcs.
1	1-3/8" x 24-1/4" Straight Round Hiller Shank with 3/4" Hole	Z-2183-3153427	1
2	Norwest Disc Spindle with Grease Hole; 90°	E30-16NSP	1
3	Triple Lip Seal	NW40-3	1
4	Inner/Outer Bearing	L44643	2
5	Tapered Bearing Race (Inner/Outer)	L44610/2	2
6	Hub Casting Less Races for E30-16NHUB	Z-E30-16NH	1
	Smooth Disc Blade • 12" x 3.0mm	DSX1230-00	
7	Smooth Disc Blade • 14" x 3.5mm	DSX1435-00	1
	Smooth Disc Blade • 16" x 3.5mm	DSX1635-00	
	Smooth Disc Blade • 18" x 4.5mm	DSX1845-00	
8	3/8" x 1" Carriage Bolt. Grade 5	FCB38100G5	2
9	Flat Washer for E30 Spindle	913608	1
10	Castle Nut	912954	1
(1)	Cotter Pin	905936	1
12	Dust Cap	909905	1
13	Dust Cover Strap	E30-16N STRAP	1
14	3/8" x 1-1/4" Carriage Bolt. Grade 5 (for use with the Dust Cover Strap)	FCB38125G5	2
(15)	3/8" Flat Washer (for use with the Dust Cover Strap)	FFW38	2
16	3/8" Lock Washer	FLW38	4
17	3/8" Hex Nut	FHN38	4

G30-125, G30-145, G30-165 & G30-185 BREAKDOWN ON PAGE 200-810





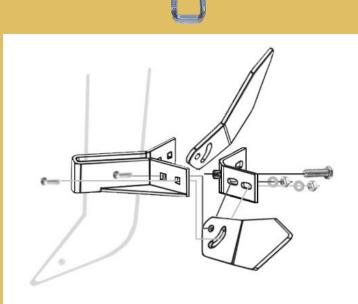
E30-16NHUB

Norwest Double Disc *Hub Complete* with Triple Lip Seal, Dust Cap, Bearings, Races, Bolts, Washers & Nuts

See Diagram on Previous Page for Reference Numbers. See Table Above for Part Numbers • Available in 2 sizes

Norwest Part #

- Fits most diker style machines
- Commonly used for Potato applications, but will work for other row crops
- Wings easily adjustable for hill size preferences. (Widths from 16" to 28")



71 South 215 West • Rupert, Idaho 83350 Phone: (208)436-1770 • Fax: (208)436-1776 Norwest Part #

Hilling Wing Assembly Sub Parts for B-2800 & B-2800L

ISSA

NORWEST PART NUMBER	DESCRIPTION						
Z-B-2830	Right Hand Wing for B-2800 & B-2800L Hilling Wing Assemblies						
Z-B-2831	Left Hand Wing for B-2800 & B-2800L Hilling Wing Assemblies						
For B-2800 Assembly Only							
Z-B-2810	Front Strap						
Z-B-2840	Rear Strap						
r B-2800L Assembly O	าไy						
Z-B-2810L	Front Strap						
Z-B-2840L	Rear Strap						
	NUMBER Z-B-2830 Z-B-2831 T B-2800 Assembly On Z-B-2810 Z-B-2840 T B-2800L Assembly On Z-B-2840 Z-B-2840 Z-B-2840						

MANUFACTURING FEM